

SPECIFICATION



CONFIGURATIONS

2 TRACK, 3 TRACK, QUAD TRACK

SIGHTLINES

INTERLOCK 15 MM

GLAZING

MAX. 30 MM, MIN. 26 MM DOUBLE GLAZED

MAXIMUM SASH DIMENSIONS

WIDTH (L) 2000 MM, HEIGHT (H) 2500 MM

MAXIMUM SASH WEIGHT

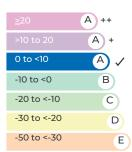
320 KG

COLOUR

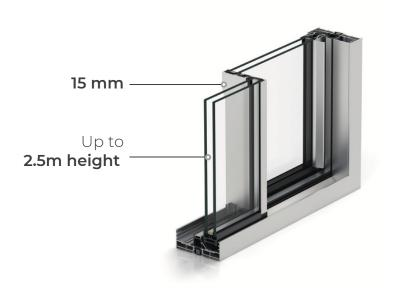
POWDER COATING RAL FINISH STANDARD 7016M, 9005M, 9016G AVAILABLE IN 150+ RAL FINISHES TEXTURED FINISH AVAILABLE SPLIT COLOR FOR INTERIOR/EXTERIOR WOOD EFFECT POWDER COATING ANODIZED ALUMINIUM

BFRC Rating

kWh/(m².yr)

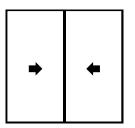


FEATURES		
Transmittance		Uw ≥ 1.2 (W/m²K)
Acoustic insulation	(1)	Rw up to 41 dB
Air permeability		Class 4
Water tightness	•8]	Class 7A
Wind resistance	(To)	Class C5

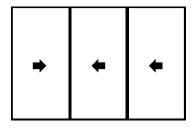


CONFIGURATIONS

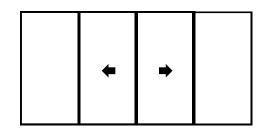
2 PANE



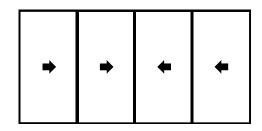
3 PANE



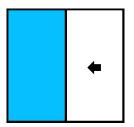
4 PANE



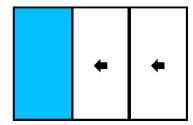
QUAD TRACK



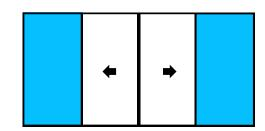
1 PANE POCKET



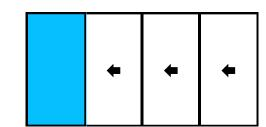
2 PANE POCKET



2 PANE POCKET



3 PANE POCKET

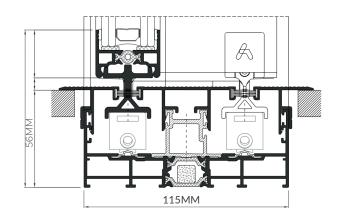


CORNER DOOR MOVABLE CORNER POST OR FRAMELESS BONDED CORNER U SHAPE DOOR MOVABLE CORNER POST OR FRAMELESS BONDED CORNER

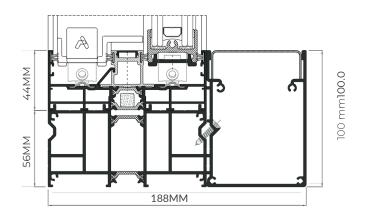
CONFIGURATIONS



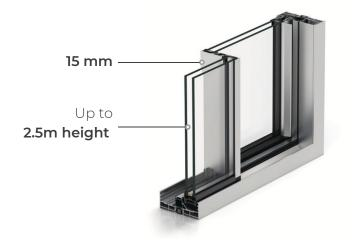
HIDDEN TRACK SOLUTION



BESPOKE DRAINAGE SOLUTION











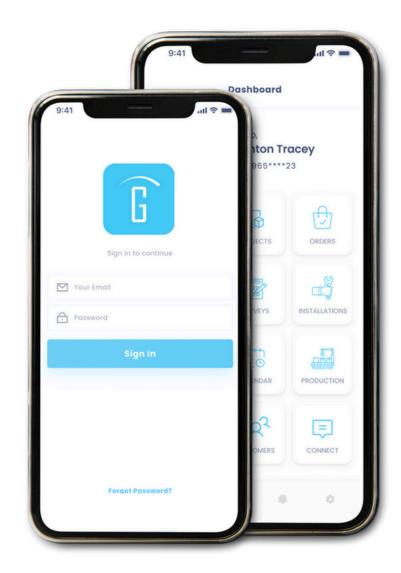
Thermally broken minimalist sliding system that provides maximum luminosity with a minimal aluminium interlock profile. It has an elegant design only 20 mm sightline and offers the possibility of an inlaid closing system and of hiding the frame along the perimeter.

Possibility of locking system in the interlock, thus allowing the concealment of the sashes in the frame from a frontal view. Possibility of embedded locking system which facilitates the sashes crossing.



GLIDELINE GO

KEEP UP TO DATE WITH YOUR GLAZING PROJECTS WITH GLIDELINE GO









Introducing GlidelineGO – the ultimate system designed to streamline your glazing order management process. With GlidelineGO, customers and trade partners can effortlessly create, track, and manage orders, while enjoying the convenience of approving drawings and making payments directly within the app.

Efficiency and ease-of-use are at the heart of GlidelineGO. Whether you're an architect, contractor, or glazing professional, this powerful app empowers you to take control of your glazing projects, ensuring a seamless experience from start to finish.









